INTRODUCING THE

HYDRA-HD

SERIES







YOUR TANKS' FULL POTENTIAL



Specifications





Dimensions

Length	11.875in. (30.2cm)		
Width	5.375in. (13.7cm)		
Height	1.6in. (4cm)		
Weight	3.28lbs. (1.49kg)		

Power Specifications

Power Consumption	135W from the wall		
Universal Input Range	100 to 240VAC / 50-60Hz		
Cable Length	10ft. (3.048m)		
PSU Regulatory Compliance	UL, CE & RoHS		
Options			
Body Colors	\bigcirc \blacksquare		

What's In the Box

Al Hydra FiftyTwo™ H	D
----------------------	---

Power Adapter

Quick Start Guide



TWENTYSIX*HD

Dimensions

Length	7.28in. (18.5cm)
Width	5.375in. (13.7cm)
Height	1.6in. (4cm)
Weight	2.1lbs. (0.95kg)

Power Specifications

Power Consumption	90W from the wall
Universal Input Range	100 to 240VAC / 50-60Hz
Cable Length	10ft. (3.048m)
PSU Regulatory Compliance	UL, CE & RoHS
Options	

Body Colors	$\bigcirc lackbox{lack}$
-------------	--------------------------

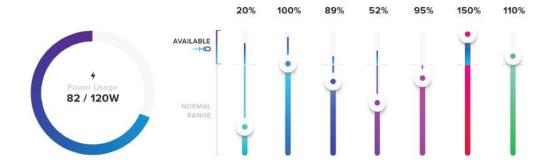
What's In the Box

Al Hydra TwentySix™ HD	
Power Adapter	

Quick Start Guide



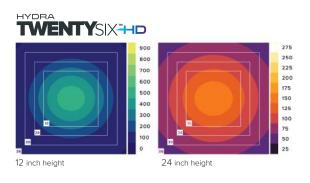
GIVING CONTROL BACK TO YOU

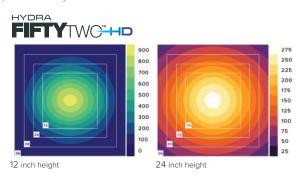


With traditional LED lighting, there is a fixed total amount of power per color you can utilize to power your LEDs. With the Hydra HD Series from Al we're unleashing your LEDs' full potential by giving back control of the power to you.

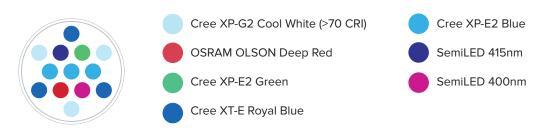
BRIGHTER THAN BRIGHT

No longer are you limited to using a fixed amount of power per channel, the Hydra HD dynamically adjusts power available to each color, borrowing power from the colors you're not utilizing. Giving you the most vivid spectrum your tank has ever seen.





TRUSTED SPECTRUM



No Controller Required



BUILT IN WiFi

Ai-Fi is the presence of built in WiFi in your Al devices allowing you to use the myAl[™] app on any iOS or Andrioid device to easily set up or program one or multiple Al Hydra HDs or Primes. Don't have a smart phone? Any WiFi enabled Mac or PC will work.

Mounting Options

Mounting Al lights is brilliantly simple. Hanging kits and tank mounts are available in black and white. Mounting options are sold separately.



EXT Rails

Connect, mount, and hang single or multiple lights together with these versatile rails. Made from extruded aluminum in silver or black. Available in 6", 12" and 18" lengths.



EXT Hanging Kit

The EXT Hanging Kit allows you to hang one, or many, lights above your tank. Just link them with any length EXT Rail (sold separately). With the included 96 inch cables, the EXT Hanging Kit easily adjusts to any height.



EXT Stand Mount

A sleek solution for mounting your Aqualllumination lights to your tank stand. Attach the mounting bar and bracket to any flat surface with the included hardware.



Classic Mounting Rails

Our versatile Classic Mounting Rails allow you to place the lights above your favorite corals by simply sliding the lights along the rails. The rails can easily be sized for your specific tank, and once placed you may move the modules as you wish about the tank.

General FAQs

With new products come new questions. Please read the following FAQs carefully. If you have additional questions or comments contact AI customer service.

Hydra HD Series FAQs

Do I need a controller to program the Hydra HD Series?

No, the Hydra HD Series is equipped with Ai-Fi enabling it to be programmable through myAl.com or through the iOS or Android $myAl^{TM}$ app.

Will the Hydra HD Series work with the New Controller?

No.

Will the Hydra HD Series work with the Director?

A Director is not necessary to program a Hydra HD, however one or more HDs will operate alongside other AI LED modules that are being controlled by a Director. All AI LED fixtures including HDs will be identifiable and controllable using one myAITM account.

Where do I get the myAI[™] app for my phone or tablet?

Go to the App store or Google Play and search for myAlTM

Will the original Hydra TwentySix and Hydra FiftyTwo still be availble?

No, the Hydra HD Series are replacing the original Hydra lights.

Do the HDs need to be programmed?

No, however if un-programmed the HDs will remain on at full intensity while powered on. In this case you should operate the Hydra HD Series with a timer.

Can you color match the new HDs with the original Hydra FiftyTwo and Hydra TwentySix?

No, the colors and color proportions of the Hydra HD Series have changed. $\label{eq:hydra} % \begin{center} \end{color} \begin{center} \end{color} \begin{center} \end{color} \begin{center} \end{center} \begin{center} \end{c$

Are the Hydra HDs compatible with Als mounting solutions?

Yes, the HDs are compatible with the EXT and Classic mounting rails.

HYPERDRIVE SETUP	ios	Android	Browser based set- up via direct WiFi	Browser based set- up via myAl™
With Internet Connection	√	√	✓	✓
Without Internet Connection	✓	✓	✓	X

The AI Family



	Prime	Hydra TwentySix┼┤□	Hydra FiftyTw o
Max Wattage	45W	90W	135W
Channels	7	7	7
White			
Blue	•	•	•
Royal Blue		•	
Very Deep Blue	•		
Violet	•	•	•
UV	•	•	•
Red	•		
Green	•		
# LEDs	13	26	52
Body Colors	•0	•0	•0
Length	4.88"	7.3"	11.9"
Width	4.88"	5.4"	5.4"
Height	1.34"	1.6"	1.6"
Height	1.34	1.6	1.0